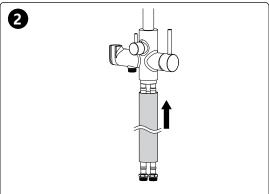
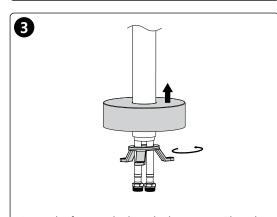


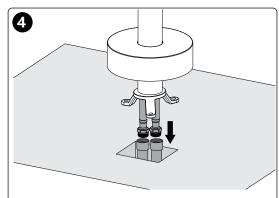
Hand tighen the hot and cold flexible water supply line onto faucet body.



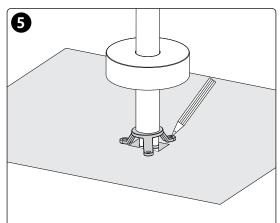
Insert faucet body assembly onto the faucet tube from the top and hand tighen it.Make sure the flexible water supply lines go through the tube smoothly.



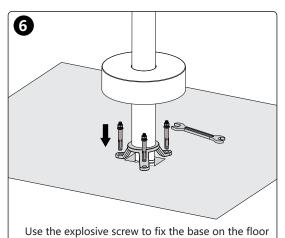
Insert the faucet tube into the base cover. Thread the tube onto the mounting tripod.

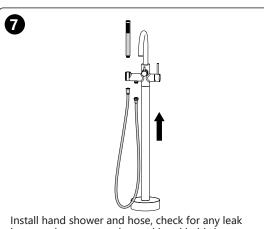


Locate the faucet assembly onto the rough valves from floor, and secure the connection of inlet supply lines to the valves. **DO NOT** reverse the Hot and Cold supply.



Using the mounting piece as a template, mark the positions of the screw holes.





between hose connection and hand held shower

